

Position Transducer Pivot head Mounting potentiometric up to 300 mm, IP67

Series TX2



Special features

- outstanding linearity up to ±0.05 %
- resolution better than 0.01 mm
- sealed to IP67 suitable for harsh environmental conditions (moisture,oil, dust)
- very long life up to 50 million movements (application dependent)
- compact dimensions
- = Ø 16 mm
- easy to assemble via low backlash pivot heads with a large angle of freedom (up to ±12.5 degrees)
- cable or plug connection optional

High protection class and very compact dimensions characterize this inexpensive transducer. The heavy-duty design together with metal flanges and double sealed actuating rod make the TX2 Series an ideal choice for applications used in adverse environments with dirt, dust and humidity.

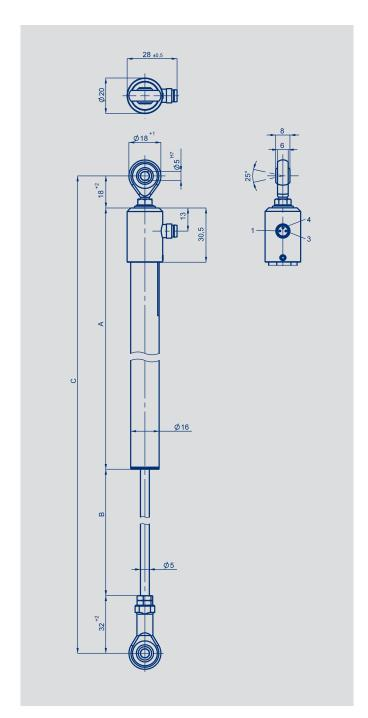
Users with mobile applications can especially benefit from the TX2 Series' pivot-head mounting.

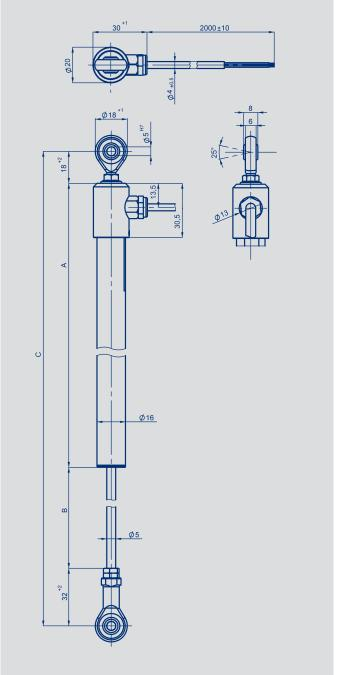
The electrical connection is made by radial plug connector or radial cable.

For transducers with and without return spring and mounting clamp, central thread or flange plates see separate TEXseries data sheets.

Description				
Housing	Aluminium, anodized			
Mounting	see drawing			
Actuating rod	stainless steel, (1.4305), rotatable			
Bearings	sintered bronze bush			
Resistance element	conductive plastic			
Wiper assembly	precious metal multi-finger wiper			
Electrical connections	3-pin round connector M8x1			
	4-wire PUR-cable, 4x0.14 mm², shielded, 2 m length			









Type designations	TX2 0025	TX2 0050	TX2 0075	TX2 0100	TX2 0150	TX2 0200	TX2 0250	TX2 0300	
Electrical Data				,					,
Defined electrical range	25	50	75	100	150	200	250	300	mm
Electrical range	27	52	77	102	155	205	255	305	mm
Nominal resistance	1	2	3	4	6	8	10	12	kΩ
Resistance tolerance	20		,						±%
Independent linearity	0.2	0.1	0.1	0.1	0.05	0.05	0.05	0.05	±%
Repeatability	0,01								mm
Recommended operating wiper current	≤ 1								μА
Maximum wiper current (in case of system malfunction)	10								mA
Maximum permissible applied voltage	42								V
Effective temperature coefficient of the output-to-applied voltage ration	typical 5								ppm/K
Insulation resistance (500 VDC)	≥ 10								ΜΩ
Dielectric strength (500 VAC, 50 Hz)	≤ 100								μА
Mechanical Data									
Body length (dimension A)	86	111	136	161	224	274	324	374	±1 mm
Mechanical stroke (dimension B)	30	55	80	105	158	208	258	308	±1 mm
Minimum distance between pivot heads, nominal (dimension C)	136	161	186	211	274	324	374	424	mm
Weight approx. with connector (101) with cable (202)	100 120	110 156	120 160	130 177	150 190	163 225	190 250	205 270	g g
Operating force horizontal									
vertical	< 5 (at RD 20° C)							N	
Initial operating force	max. 15 (*)						N		
Environmental Data									
Temperature range -	-40+85 connector / -20+100 cable						°C		
Operating humidity range	0 95 (no condensation)						% R.H.		
Vibration	52000 Amax = 0.75 mm amax = 20 g						Hz mm g		
Shock	50 6							g ms	
Life	> 50 x 10 ⁶ typical							movements	
Operating speed	5						m/s max.		
Protection class	IP67 - requires mating connector of IP67 or higher IP67 defined under DIN EN 60529 with submersion depth of 1 m water and duration of 0.5 hour. Durability of actuating rod seal is dependent upon both application environment and operating cycles. Read instructions prior to starting application equipment.								

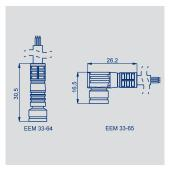
^{*} Initial operating force is dependent on ambient temperature and inactive time.

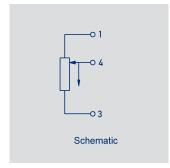


Novotechnik U.S., Inc. 155 Northboro Road Southborough, MA 01772

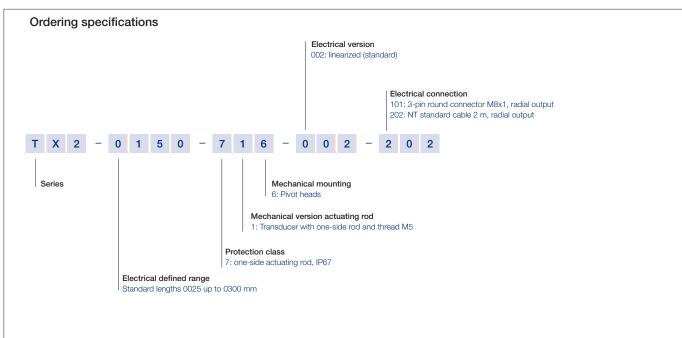
Phone 508 485 2244 Fax 508 485 2430 info@novotechnik.com www.novotechnik.com

© 06/2018 Subject to change.





Output connector Code 101	Cable Code 202	Connector with cable EEM 33-64 / -66 / -68 / -65 / - 67 / -69
PIN 1	BN brown	BN brown
PIN 4	WH white	BK black
PIN 3	GN green	BU blue



Optional accessories

PUR-cable with 3-pin female connector M8x1, 3x0.34 mm², IP67, unshielded

2 m length, EEM-33-64. P/N 005617 5 m length, EEM-33-66, P/N 005619 10 m length, EEM-33-68, P/N 005643.

PUR-cable with 3-pin angled female connector M8x1,

3x0.34 mm², IP67, unshielded

2 m length, EEM-33-65. P/N 005618

5 m length, EEM-33-67, P/N 005620

10 m length, EEM-33-69, P/N 005644.

Other cable on request.

MAP - Process-control indicators with display MUP / MUK Signal conditioners ± 24 V power with standard voltage or current output signals.



Important

All values specified in this data sheet for linearity, lifetime and temperature coefficient are only valid for a sensor used as a voltage divider with virtually no load applied to the wiper ≤ 1 µA).