

Short Stroke Transducer Potentiometric

TEX

Pivot Head Mounting up to 300 mm







Special Features

- Compact dimensions
- Protection class IP54
- Mountable over back-lash free pivot heads with a large angle of free movement (up to $\pm 12,5^{\circ}$)
- Very long life (depending on application) up to 100 million movements
- Outstanding linearity up to ±0.05 %
- Variable mechanical customer interfaces
- Cable or connector version available
- Heavy-duty version IP67 see separate data sheet TX2

Applications

- Manufacturing Engineering (plastic injection molding, textile, packaging, sheet metal and wood work machinery)
- Automation technology

Compact design and easy to assemble via pivot heads characterize this inexpensive transducer. This transducer is suitable for various industry applications. By the simplicity of the measuring system -passive and absolute - the transducer is largely insensitive to electrical interference.

The measuring value remains despite power failure. The electrical connection can be made via a radial plug connector, a radial or axial cable.

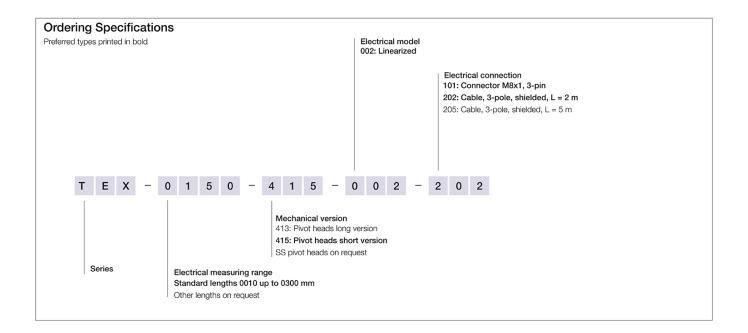
Transducers with and without restoring spring and mounting clamp, central thread or flange plates see separate data sheets TEX.

Description		
Material	Housing: aluminium, anodized	
	Actuating rod: SS 1.4305 / AISI 303, rotatable, external thread M5	
Mounting	Pivot Head Mounting (SS pivot heads on request)	
Bearing	Slide bearing	
Resistance element	Conductive plastic	
Wiper	Precious metal multi-finger wiper	
Electrical connection	Cable 3x 0.14 mm ² (AWG 26), PVC, shielded, L = 2 m or 5 m / Connector M8x1, 3-pin	

Туре	TEX	TEX	TEX	TEX	TEX	TEX	TEX	TEX	TEX	TEX	TEX
	0010	0025	0050	0075	0100	0125	0150	0175	0200	0250	0300
Dimensions	See dimens	sion drawing									
Length of housing (dim. A ±2 mm)	63 mm	78 mm	103 mm	128 mm	153 mm	194 mm	219 mm	244 mm	269 mm	319 mm	369 mm
Mechanical travel	14 mm	29 mm	54 mm	79 mm	104 mm	132 mm	157 mm	182 mm	207 mm	257 mm	307 mm
Min. distance between pivot heads	Short mode	el code 413 ar	nd dimension I	D = 18 mm: di	mension A + 5	1.5 mm					
(dim. C, nominal)	Long mode	el code 415 an	d dimension [0 = 25 mm: dir	mension A + 5	8.5 mm					
Weight (cable L = 2 m/connector version)	111/79 g	116/84 g	126/94 g	136/104 g	146/114 g	186/154 g	196/164 g	206/174 g	216/184 g	236/204 g	256/224 g
Operating force, horizontal	≤ 3 N (at R	T 20°C)									



Ordering Specifications

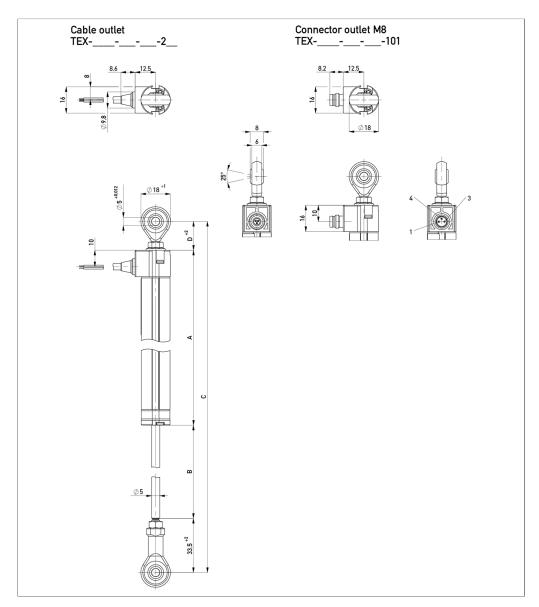


Accessories included in delivery

• 2 pivot heads and 2 lock nuts



Drawing



CAD data see www.novotechnik.de/en/download/cad-data/



Technical Data

Туре	TEX	TEX	TEX	TEX	TEX	TEX	TEX	TEX	TEX	TEX	TEX
	0010	0025	0050	0075	0100	0125	0150	0175	0200	0250	0300
Electrical measuring range	0 12 mm	0 27 mm	0 52 mm	0 77 mm	0 102 mr	m 0 130 mr	n 0 155 m	m 0 180 m	m 0 205 m	m 0 255 mr	n 0 305 mm
Defined electr. measuring range	0 10 mm	0 25 mm	0 50 mm	0 75 mm	0 100 mr	m 0 125 mr	n 0 150 m	m 0 175 m	m 0 200 m	m 0 250 mr	n 0 300 mm
Resistance value [kΩ]	1	1	2	3	4	5	6	7	8	10	12
Resistance tolerance	± 20 %										
Independent linearity [± %FS]	0.25	0.2	0.1	0.1	0.1	0.05	0.05	0.05	0.05	0.05	0.05
Repeatability	≤ ±0.01 mm										
Recommended operating wiper current	≤ 1 µA										
Max. wiper current in case of malfunction	10 mA										
Max. permissible supply voltage Ub	42 VDC										
Effective temp. coefficient of	typ. 5 ppm/l	<									
the output-to-applied voltage ratio											
Insulation resistance (500 VDC)	≥ 10 MΩ										
Dielectric strength (500 VAC, 50 Hz)	≤ 100 µA										
Environmental Data											
Max. operational speed	10 m/s										
Vibration IEC 60068-2-6	20 g, 5 20	000 Hz, Amax	= 0.75 mm								
Shock IEC 60068-2-27	50 g, 6 ms										
Protection class DIN EN 60529	IP54										
Operating temperature	-40 +85°0)									
Operating humidity	0 95 % R	.H. (no conder	nsation)								
Life	typ. > 100 N	lio. movement	ts								
Functional safety	If you need a	assistance in u	sing our prod	ucts in safety-	related syste	ms, please co	ntact us				
Traceability	Serial numb	er on type labe	eling: producti	on batch of th	e sensor ass	embly and rele	evant sensor o	components			
Conformity/Approval	CE, UKCA s	ee https://ww	w.novotechnił	k.de/en/downl	loads/certifica	ates/declaratio	ns-of-conforr	nity-eu/uk			
	WEEE see h	ttps://www.nc	votechnik.de/	en/download	s/certificates/	eu-directive-w	reee/				

Important:

All values specified in this data sheet for linearity, lifetime and temperature coefficient are only valid for a sensor used as a voltage divider with virtually no load applied to the wiper (le $\leq 1 \mu$ A).

Connection Assignment

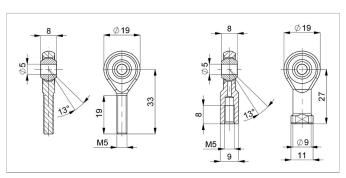
Outriection Assignment		
Signal	Connector	Cable
	code 101	code 2
Connection 1	Pin 1	BN
Connection 4 Signal output	Pin 4	WH
Connection 3	Pin 3	GN





Sensor Mounting





Z-G-04

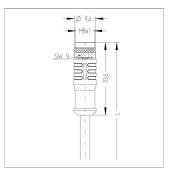
Conversion kit for series TEX and TX2: SS version with 2 pivot heads.

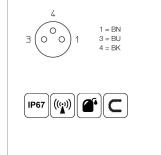
P/N	Pack. unit [pcs]
400108552	2



Connector System M8







EEM-33-56/58/60

M8x1 Mating female connector, 3-pin, straight, with molded cable, shielded, IP67, open ended

Plug housing TPU

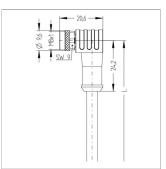
Cable sheath PUR, Ø = max. 6 mm,

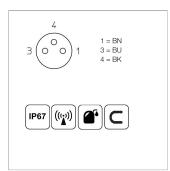
-40 ... +90°C

PP, 3x 0.34 mm^{2*} Lead wires

P/N	Туре	Length
400005602	EEM-33-56	2 m
400005604	EEM-33-58	5 m
400005606	EEM-33-60	10 m







EEM-33-57/59/61

M8x1 Mating female connector, 3-pin, angled, with molded cable, shielded, IP67, open ended

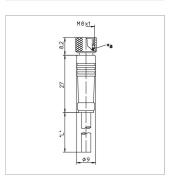
TPU Plug housing

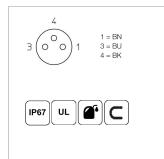
PUR, \emptyset = max. 6 mm, Cable sheath -40 ... +90°C

Lead wires PP, 3x 0.34 mm^{2*}

P/N	Туре	Length	
400005603	EEM-33-57	2 m	_
400005605	EEM-33-59	5 m	
400005607	EEM-33-61	10 m	







EEM-33-64/66/68

M8x1 Mating female connector, 3-pin, straight, with molded cable, not shielded, IP67, open

ended

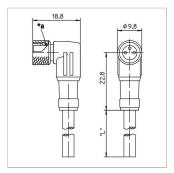
Plug housing

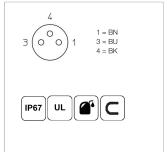
PUR, Ø = max. 6 mm, Cable sheath

-40 ... +90°C PP, 0.34 mm²

Lead wires P/N Туре Length 400005617 EEM-33-64 2 m 400005619 FFM-33-66 5 m 400005643 EEM-33-68 10 m







EEM-33-65/67/69
M8x1 Mating female

le connector, 3-pin, angled, with molded cable, not shielded, IP67, open ended

Plug housing

Cable sheath PUR, Ø = max. 6 mm,

-40 ... +90°C PP, 0.34 mm²

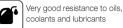
Lead wires P/N Туре Length EEM-33-65 400005618 2 m 400005620 EEM-33-67 5 m 400005644 EEM-33-69 10 m

IP67 Protection class IP67 DIN EN 60529





Very good Electromagnetic Compatibiliy (EMC) and shield systems





Suited for applications in dragchains



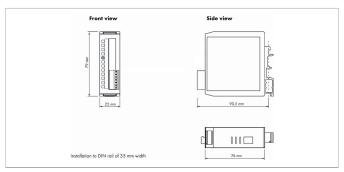
UL - approved





Signal Processing



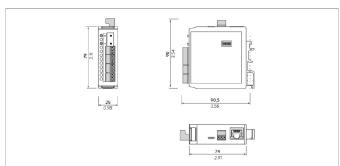


/UP-080

Cost-efficient signal conditioner with fixed output range, voltage or current output. Not adjustable. Detailed data see separate data sheet.

P/N	Туре	Output
400054220	MUP-080-	111 0 10 V
400054221	MUP-080-	113 4 20 mA





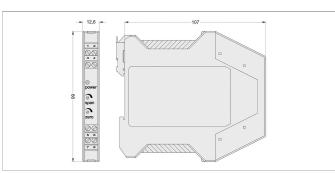
MUP-410

Signal conditioner with simple teach-in function to adapt start and end point. Switchable current or voltage outputs. With galvanic isolation.

Detailed data see separate data sheet.

P/N	Type	Output
400108799	MUP-410-11	4 20 mA,
		0 10 V,
		0 2/5 V,
		± 10 V,
		0 5/20 mA





MUP-110

400054014

Signal conditioner in compact size with voltage or current output, adjustable zero and span.

Detailed data see separate data sheet.

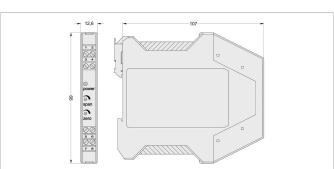
 P/N
 Type
 Output

 400054010
 MUP-110-0
 0 ... 20 mA

 400054011
 MUP-110-1
 0 ... 10 V

MUP-110-4 4 ... 20 mA





MUP-160


Signal conditioner in compact size with voltage or current output, adjustable zero and span. With galvanic isolation.

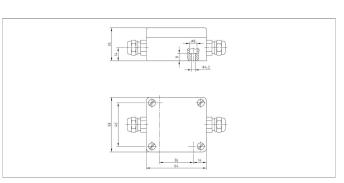
Detailed data see separate data sheet.

P/N	Туре	Output
400054060	MUP-160-0	0 20 mA
400054061	MUP-160-1	0 10 V
400054064	MUP-160-4	4 20 mA



Signal Processing






MUK-350

Signal conditioner inside robust housing, even for outside use. Zero point and span adjustable. Detailed data see separate data sheet.

P/N	Type	Output
400054171	MUK-350-0	0 20 mA
400054172	MUK-350-1	0 10 V
400054173	MUK-350-4	4 20 mA
400054174	MUK-350-6	± 10 V





MAP-4000

Multifunctional measuring device with digital display for direct connection of potentiometric and normalized signals.

- \bullet Supply voltage 10...30 VDC, 80...250 VDC or AC
- High accuracy up to 0.1%
- Adjustable supply voltage for sensors 5...24 V
- Temperature coefficient 100 ppm/K
- Optional RS 232, RS 485, analog output, limited switch
- Complete data see separate data sheet



Novotechnik U.S., Inc. 155 Northboro Road

Southborough, MA 01772 Phone 508 485 2244 Fax 508 485 2430 info@novotechnik.com www.novotechnik.com



© Jun 29, 2023